

(2x) 3300-3800 MHz

65° 1000 mm INTEGRATED RET

PH-YY10-N0

Features

- 4 ports / 2 cross pol system in high band (3300-3800 MHz)
- Integrated and field replaceable SRET
- ACU HW version: 2.02
- Compliant with AISG v2.0 and 3GPP



	Frequency Range (MHz)	(2x) 3300-3800				
PRODUCT OVERVIEW	Array	P1	■ P2			
		1-2	3-4			
	Connector	4 PORTS				
	Polarization	XPOL				
	Azimuth Beamwidth (avg)	65°				
	Electrical Downtilt	2-12°				
	Dimensions	1000 x 180 x 115 mm (39.4 x 7.1 x 4.5 in)				

ORDERING OPTIONS Select from the following ordering options

ANTENNA MODEL NUMBER	CONFIGURATION	MOUNTING HARDWARE	MOUNTING PIPE DIAMETER	SHIPPING WEIGHT
PH-YY10-N0	ACU-120-B2 Internal RET Included	APM50-B3 Beam Tilt Kit Included	60-110 mm (2.4-4.3 in)	11.4 kg (25.1 lbs)



 \mathcal{G}

('Å')

Complete Service – Powerful Solution

www.ktp.cz



(2x) 3300-3800 MHz

1000 mm INTEGRATED RET 65°

PH-YY10-N0

ELECTRI	CAL SPECIFICATIONS			P1	
Frequency Range		MHz	3300-3800		
		MHz	3300-3600	3600-3800	
Polarizatio	'n		±45°		
Gain	Over all Tilts	dBi	16.9 ± 1.0	17.1 ± 0.5	
Gain	Max Gain	dBi	17.9	17.6	
Azimuth Beamwidth (3 dB)		degrees	68.5° ± 3.5°	64.3° ± 4.6°	
Elevation I	Beamwidth (3 dB)	degrees	$6.1^{\circ} \pm 0.4^{\circ}$	$6.0^{\circ} \pm 0.1^{\circ}$	
Electrical [Downtilt	degrees	2-12°		
Impedance		Ohms	50Ω		
VSWR (Return Loss)			1.5:1 (-14 dB)		
Passive Intermodulation 3rd Order for 2x20 W Carriers		dBc	-150		
Front-to-B	ack Ratio, Total Power, ± 30°	dB	22	24	
First Upper Side Lobe		dB	18	20.3	
Cross-Pol Over Sector		dB	10	9.9	
Cross Polar Discrimination (XPD) at Mechanical Boresight (0°)		dB	18	18	
Maximum Effective Power Per Port		Watts	200 W		
Cross Polar Isolation		dB	26	26	
Interband Isolation		dB	26	26	

ELECTRICAL SPECIFICATIONS

ELECTRI	CAL SPECIFICATIONS			P2	
Frequency Range		MHz	3300-3800		
		MHz	3300-3600	3600-3800	
Polarizatio	'n		±45°		
Cali	Over all Tilts	dBi	16.9 ± 1.0	17.1 ± 0.5	
Gain	Max Gain	dBi	17.9	17.6	
Azimuth B	eamwidth (3 dB)	degrees	68.5° ± 3.5°	$64.2^{\circ} \pm 4.4^{\circ}$	
Elevation I	Beamwidth (3 dB)	degrees	$6.2^{\circ} \pm 0.5^{\circ}$	6.0° ± 0.1°	
Electrical [Downtilt	degrees	2-12°		
Impedance		Ohms	50Ω		
VSWR (Return Loss)			1.5:1 (-14 dB)		
Passive Intermodulation 3rd Order for 2x20 W Carriers		dBc	-150		
Front-to-B	ack Ratio, Total Power, ± 30°	dB	22	23	
First Upper Side Lobe		dB	19	24	
Cross-Pol Over Sector		dB	10	10	
Cross Polar Discrimination (XPD) at Mechanical Boresight (0°)		dB	17.1 18		
Maximum Effective Power Per Port		Watts	200 W		
Cross Polar Isolation		dB	26	26	
Interband Isolation		dB	26	26	



Complete Service – Powerful Solution




(2x) 3300-3800 MHz

65° 1000 mm INTEGRATED RET


PH-YY10-N0

BOTTOM VIEW - LABELING



ARRAY LAYOUT

ARRAY	FREQUENCY	CONNECTOR	CONNECTOR TYPE	RET	AISG RET UID
P1	3300-3800 MHz	1-2	(2x) 4.3-10 Female	D 1	
P2	3300-3800 MHz	3-4	(2x) 4.3-10 Female	P1	RFxxxxxxxxx-2P1



The illustration is not shown to scale.



www.ktp.cz



(2x) 3300-3800 MHz

65° 1000 mm INTEGRATED RET

PH-YY10-N0

MECHANICAL SPECIFICATIONS

Length			mm (in)	1000 (39.4)	
Width			mm (in)	180 (7.1)	
Depth			mm (in)	115 (4.5)	
Net Weight	- Antenna Only		kg (lbs)	6.4 (14.1)	
Net Weight - Mounting Hardware Only		kg (lbs)	2.7 (6)		
Wind Load Front		N (lbf)	221 (50)		
Rated at		Side	N (lbf)	121 (27)	
150 km/h (9	23 mph)	Rear	N (lbf)	329 (74)	
Survival Wind Speed / Rated Wind Speed		km/h (mph)	200 (150)		
Connector Type			(4x) 4.3-10 Female, (2x) AISG Connectors (1 Male, 1 Female) at Bottom		
Radome Color			Light Grey RAL7035		
Radome Material				UPVC	
Lightning Protection			Direct Ground		
Shipping	Packing Size (Length x Width x Depth)		mm (in)	1225 x 275 x 220 (48.2 x 10.8 x 8.7)	
	Shipping Weight		kg (lbs)	11.4 (25.1)	
				•	

ENVIRONMENTAL SPECIFICATIONS

Environmental Standard		ETS 300 019
Operating Temperature	degrees	-40° to +60° C (-40° to +140° F)
Product Environmental Compliance		Product is RoHS Compliant





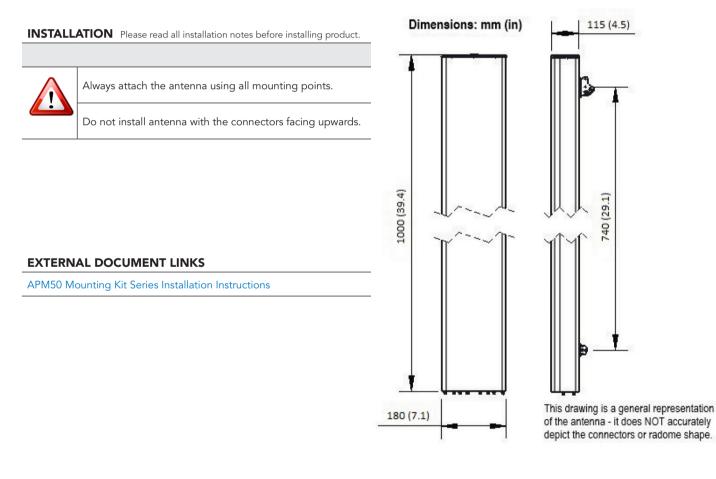
(2x) 3300-3800 MHz

65° 1000 mm INTEGRATED RET

PH-YY10-N0

ACCESSORIES Accessories may be ordered separately unless otherwise indicated.

ITEM	MODEL NUMBER	WEIGHT
Beam Tilt Mounting Bracket Kit for Pole Diameter 60-110 mm (2.4-4.3 in) Shipped with antenna	APM50-B3	2.7 kg (6 lbs)



NOTES

Specifications follow BASTA guidelines.

For additional mounting information, please check External Document Links.

For Radiating Patterns: Request pattern files



www.ktp.cz